









Description

The LITELUME™ Wallmount luminaire (LL–WML) features a rugged die-cast aluminum housing with advanced thermal management. A UV resistant type 3 secondary optic with high performing LED's. Plug and Play Microwave Motion Sensor and Photocell ready, suitable for commercial applications.

Applications: Auto Dealerships, Hotels, Grocery, Retail, warehouse, Over Door and general building illumination.

Fixture Information

Size: 27W/40W/70W/100W

Housing: Die-cast Aluminum Housing

Finish: Protective powdercoat

Color: Standard: Bronze

Custom Options: Black (BK) White (WH)

Grey (GY)

Mounting: Standard: Wall Mount

Lens: Polycarbonate

Power Factor: .90 CRI: 80

Temperature: -22°F to 113°F

Surge Protection: L-N: 2KV L/N-PE: 4KV Voltage: Standard: 120-277V Optional: 480V

Sensor: Standard: No sensor

Custom:

Interchangeable Photocell With Daylight

Harvesting

Microwave Motion Sensor Daylight Harvesting

Button Photocell (120-277V)

Warranty: 10-Year Limited Warranty

Performance Data

Lumen Output:

3,330 to 13,300 lm

Lumens Per Watt (typical):

123 to 130 lm/W

CCT:

3000K

4000K

5000K

Distribution

Forward Throw

Lifespan:

Up to 100,000 running hours

Ratings & Certificates

ETL Listed For Wet Location IP66 rated

DLC Premium Listed Dark Sky Compliant







| Wattage Replacement | | | | |
|---------------------|----------------|--|--|--|
| Existing Watts | Litelume Watts | | | |
| 70-100W | 27W | | | |
| 100-175W | 40W | | | |
| 175-250W | 70W | | | |
| 250-400W | 100W | | | |

QuickShip Ordering Information

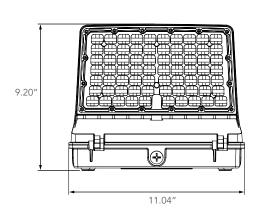
Part #

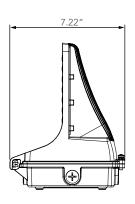
LL-WML-[27][40][70][100]-[30][40][50]-UNV-BZ



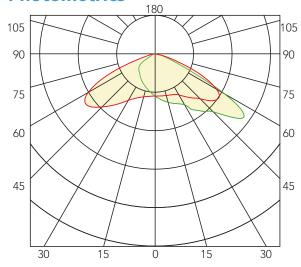
Dimension

| Item | Width | Length | Height | |
|------------|--------|--------|--------|--|
| WML 27/40W | 11.04" | 9.20" | 7.22" | |





Photometrics



Controls





| Project Name | |
|--------------|--|
| Catalog # | |
| Job Type | |
| Prepared By | |
| Notes | |

Fixture Ordering Information

| Part # | Wattage | Lumens | Kelvin | Voltage | Distribution | DLC Listed |
|----------------------|---------|--------|--------|---------|---------------|------------|
| LL-WML-27-50-UNV-BZ | 27 | 3700 | 5000 | 120-277 | Forward Throw | Yes |
| LL-WML-27-40-UNV-BZ | 27 | 3600 | 4000 | 120-277 | Forward Throw | Yes |
| LL-WML-27-30-UNV-BZ | 27 | 3330 | 3000 | 120-277 | Forward Throw | Yes |
| LL-WML-40-50-UNV-BZ | 40 | 5400 | 5000 | 120-277 | Forward Throw | Yes |
| LL-WML-40-40-UNV-BZ | 40 | 5300 | 4000 | 120-277 | Forward Throw | Yes |
| LL-WML-40-30-UNV-BZ | 40 | 4860 | 3000 | 120-277 | Forward Throw | Yes |
| LL-WML-70-50-UNV-BZ | 70 | 9300 | 5000 | 120-277 | Forward Throw | Yes |
| LL-WML-70-40-UNV-BZ | 70 | 9150 | 4000 | 120-277 | Forward Throw | Yes |
| LL-WML-70-30-UNV-BZ | 70 | 8370 | 3000 | 120-277 | Forward Throw | Yes |
| LL-WML-100-50-UNV-BZ | 100 | 13300 | 5000 | 120-277 | Forward Throw | Yes |
| LL-WML-100-40-UNV-BZ | 100 | 13000 | 4000 | 120-277 | Forward Throw | Yes |
| LL-WML-100-30-UNV-BZ | 100 | 11970 | 3000 | 120-277 | Forward Throw | Yes |

* Please contact LITELUME for all Custom Option Requests

QuickShip Ordering Information

| Part # | |
|--|--|
| LL-WML-[27][40][70][100]-[30][40][50]-UNV-BZ | |

Accessories Ordering Information

| Description | |
|--|--|
| Microwave Motion Sensor | |
| Daylight Harvesting *Must Order With MMS* | |
| Remote Control 100 | |
| Interchangeable Photocell With Daylight Harvesting | |
| Remote Control 300 | |
| Button Photocell, 120-277v | |
| Emergency Battery Back Up 4w | |
| | Microwave Motion Sensor Daylight Harvesting *Must Order With MMS* Remote Control 100 Interchangeable Photocell With Daylight Harvesting Remote Control 300 Button Photocell, 120-277v |