


Area Light Hazardous Location





Description

The LITELUME™ Area Light Hazardous Location (LL-ALLHL) Class 1, Division 2 Luminaire is built from ADC12 Aluminum, stainless steel fasteners and clear tempered glass lens. Typical lighting applications include marine, hazardous, industrial facilities, oil, gas, painting facilities, manufacturing, and auto service facilities.

Fixture Information

100W/150W/200W Size:

Housing: ADC12 Die-cast Aluminum Finish: Powder Coat Finish Over a Chromate Conversion Coating

Color: Standard: Grey Mounting:

Round Pole Mount Trunnion Mount Pole Mount Arm

Adjustable Pole Mount Arm

Slipfitter

Large Yoke Mount Stanchion Mount

Lens: Clear Tempered Glass

CRI:

-40°F to +131°F Temperature:

Standard: 120-277V Voltage:

Power Factor: > 90

Dimming: Standard: 0-10V

Surge Protector: 6 kVA

Warranty: 10-Year Limited Warranty

Performance Data

Lumen Output:

14,000 to 28,000 lm

Lumens Per Watt (typical):

140 lm/W

CCT:

4000K 5000K

Distriution:

Standard: 120 Degree

Optional: 40°,60°, 90°, T3 (with Glass) & T5 (with Glass)

Lifespan:

L70 > 150,000 hrs @ 55°C

Ratings & Certificates

UL1598 / UL1598A / UL844 Class I, Division 2, Groups A, B, C, D Class II, Division 1, Groups E, F, G Class II, Division 2, Groups F, G Class III

ATEX Standard (Zone 1): ©II 2 G Ex eb mb IIC T6...T4 Gb ©II 2 D Ex tb IIIC T95°C...T125°C Db IP66

ATEX Standard (Zone 2):

@II 3G Ex ec mb IIC T6...T4 Gc @II 2D Ex tb IIIC T80°C...T125°C Db IECEx Standard (Zone 1):

Ex eb mb IIC T6...T4 Gb Ex tb IIIC T95°C...T125°C Db IP66

IECEx Standard (Zone 2): Ex ec mb IIC T6...T4 Gc

Ex tb IIIC T80°C...T125°C Db Class I Zone 2 Group IIC

Class II Zone 21 Group IIIC

IP66/IP67

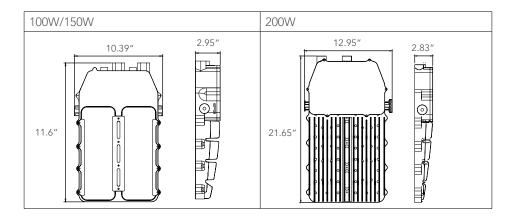
IK06/07 (without wire guard) IK09 (with wire guard) 1000 hours salt spray



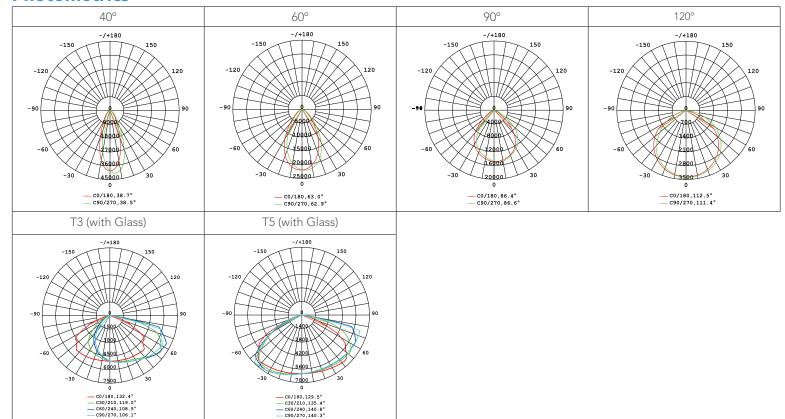


Dimension

Item	Height	Width	Length	Weight
100W/150W	2.95"	10.39	11.6"	14.33 lbs
200W	2.83"	12.95"	21.65"	20.94 lbs

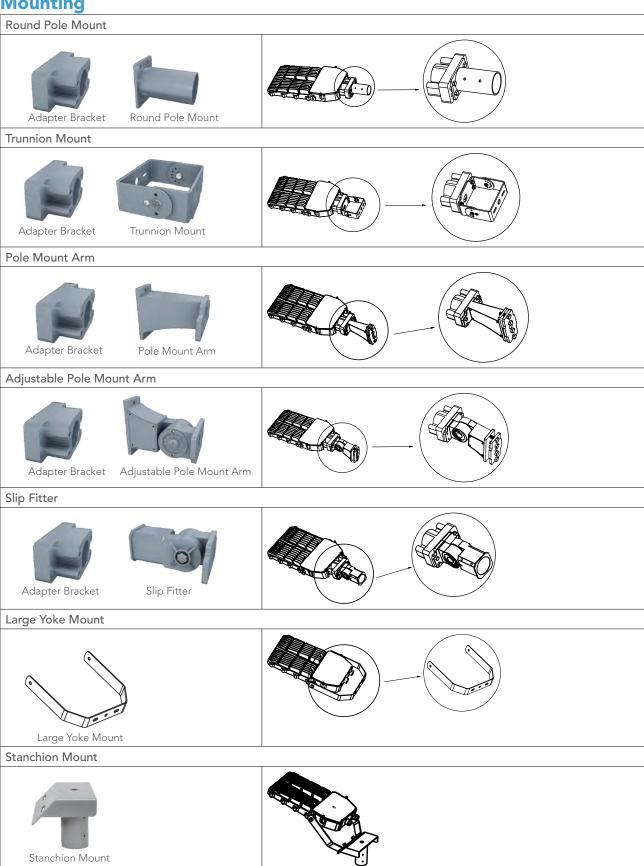


Photometrics





Mounting





Project Name	
Catalog #	
Job Type	
Prepared By	
Notes	

Fixture Ordering Information

Part #	Wattage	Lumens	Kelvin	Voltage	Distribtion
LL-ALHL-100-50-UNV-GY	100	14000	5000	120-277V	120
LL-ALHL-100-40-UNV-GY	100	14000	4000	120-277	120
LL-ALHL-150-50-UNV-GY	150	21000	5000	120-277	120
LL-ALHL-150-40-UNV-GY	150	21000	4000	120-277	120
LL-ALHL-200-50-UNV-GY	200	28000	5000	120-277	120
LL-ALHL-200-40-UNV-GY	200	28000	4000	120-277	120

^{*} Please contact LITELUME for all Custom Option Requests

Distribution Type Ordering Information (Standard:120°)

Part #	Description
40D	40°
60D	60°
90D	90°
T3G	Type 3 with Glass
T5G	Type 5 with Glass

^{*} Please contact LITELUME for all Custom Option Requests

Mounting Type Ordering Information

Part #	Description	
ALHLRPM	Adapter Bracket With Round Pole Mount ALHL	
ALHLTR	Adapter Bracket With Trunnion Mount ALHL	
ALHLPMA	Adapter Bracket With Pole Mount Arm ALHL	
ALHLAPMA	Adapter Bracket With Adjustable Pole Mount Arm ALHL	
ALHLSF	Adapter Bracket With Slipfitter ALHL	
ALHLYK	Large Yoke Mount Bracket ALHL	
ALHLSM	Stanchion Mounting ALHL **Must Order With Large Yoke Bracket**	

^{*} Please contact LITELUME for all Custom Option Requests

Accessories Ordering Information

Part #	Description
EM15X	Emergency Battery Back Up 15W Exclusive **120-277V ONLY**

^{*} Please contact LITELUME for all Custom Option Requests