

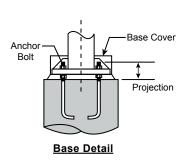
# **Square Straight Steel Pole - Made in USA**

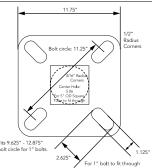
| <b>Project Name</b> |  |
|---------------------|--|
| Catalog #           |  |
| Job Type            |  |
| Prepared By         |  |
| Notes               |  |

# MADE IN USA

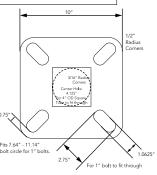
#### **Features**

| Pole Shaft:   | Square, fabricated with ASTM A500 Grade B tubing, meets or exceeds minimum yield strength of 46,000 PSI. Shaft is furnished with ground lug inside pole, with opposite hand hole opening. Hand hole is 12" center line from base plate.   |
|---------------|---|
| Base Plate:   | Steel Plate base is ASTM-A36 hot rolled steel, meets or exceeds minimum yield strength of 36,000 PSI.   |
| Base Cover:   | Die-formed from heavy gauge aluminum. Two piece cover for easy installation.  |
| Pole Cap:     | Polymer snap-to-close pole cap provided in black.   |
| Finish:       | Textured thermost polyester powder coat is applied and the oven-baked at a temperature of 400°F. Pole finish is warranted for a full one (1) year. An optional three (3) year extended warranty is also available.  (external prime coat and internal rust inhibiting coating). |
| Anchor Bolts: | Poles are provided with hot-dip galvanized anchor bolts, "J" bend on one end and two flat hex bolts end and two flat washers per bolt. Anchor bolts meet or exceed a minimum of 36,000 PSI.   |

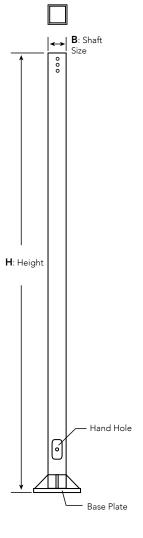




1" Base Plate



3/4" Base Plate



LL-SSS

## **Ordering Information**

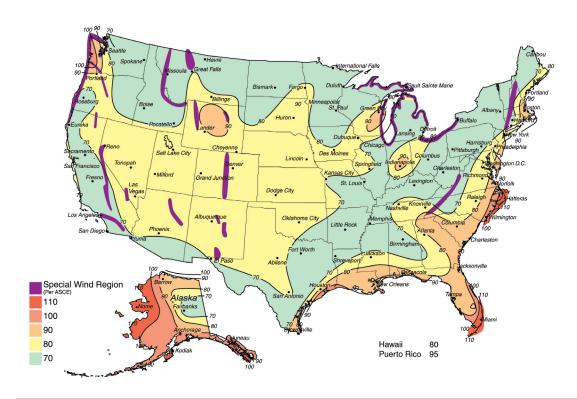
| Model  | Height (H)                                    | Shaft (B) | Gauge              | Mounting  | Finish  | Option  |
|--------|---|-----------|--------------------|---|---|---|
| LL-SSS | 10'<br>12'<br>14'<br>16'<br>18'<br>20'<br>25' | 4"        | 11 (11G)<br>7 (7G) | 1 (DM1)<br>2 (DM2180)<br>29 (DM290)<br>39 (DM390)<br>49 (DM490)<br>PT238 (2 3/8" x 4")<br>PT3 (3" x 4") | DBZ (Dark Bronze)<br>BLK (Black)<br>WHT (White)<br>SLV (Silver)<br>GY (Grey)<br>CU (Custom) | GR (GFI Receptacle)<br>SB (Single Banner Arm)<br>DB (Double Banner Arm) |
|        | 20'<br>22'<br>25'<br>30'                      | 5"        | 11 (11G)<br>7 (7G) |   |   |   |
|        | 28'<br>30'<br>35'                             | 6"        | 7 (7G)             |   |   |   |

<sup>\*</sup> Please contact LITELUME for all Custom Option Requests



### **Effective Projected Area (EPA) Wind Ratings**

|                | ive i rojected Area                          | \ <b>—</b> : \ \ \   | *************************************** | Macings       |                 |
|----------------|--|----------------------|---|---------------|-----------------|
| Pole<br>Height | Maximum Allowable EPA (ft²)<br>with 1.3 gust | Outside<br>Dimension | Pole<br>Gauge                           | Base<br>Plate | Anchor<br>Bolts |
|                | 100 mph                                      |                      |   |               |                 |
| 10′            | 18.4   | 4"                   | 11                                      | 10″           | 3/4" × 30"      |
| 12′            | 13.7   | 4"                   | 11                                      | 10"           | 3/4" × 30"      |
| 14′            | 10.6   | 4"                   | 11                                      | 10"           | 3/4" × 30"      |
| 16′            | 10.1   | 4"                   | 11                                      | 10"           | 3/4" × 30"      |
| 18′            | 6.0  | 4"                   | 11                                      | 10"           | 3/4" × 30"      |
| 20'            | 4.3  | 4"                   | 11                                      | 10"           | 3/4" × 30"      |
| 20'            | 8.2  | 4"                   | 7                                       | 10"           | 3/4" × 30"      |
| 20'            | 8.9  | 5″                   | 11                                      | 11.75"        | 1" x36"         |
| 20′            | 16.7   | 5"                   | 7                                       | 11.75"        | 1" x36"         |
| 22′            | 1.9  | 4"                   | 11                                      | 11.75"        | 1" x36"         |
| 22′            | 5.4  | 4"                   | 7                                       | 11.75"        | 1" x36"         |
| 22′            | 5.4  | 5"                   | 11                                      | 11.75"        | 1" x36"         |
| 22′            | 11.1   | 5″                   | 7                                       | 11.75"        | 1" x36"         |
| 25′            | 1.3  | 4"                   | 11                                      | 11.75"        | 1" x36"         |
| 25′            | 5.2  | 4"                   | 7                                       | 11.75"        | 1" x36"         |
| 25′            | 4.0  | 5"                   | 11                                      | 11.75"        | 1" x36"         |
| 25′            | 9.5  | 5″                   | 7                                       | 11.75"        | 1" x36"         |
| 28′            | 1.4  | 4"                   | 7                                       | 11.75"        | 1" x36"         |
| 28′            | 1.3  | 5″                   | 11                                      | 11.75"        | 1" x36"         |
| 28′            | 4.4  | 5"                   | 7                                       | 11.75"        | 1" x36"         |
| 28′            | 9.4  | 6"                   | 7                                       | 11.75"        | 1" x36"         |
| 30′            | 1.2  | 5"                   | 11                                      | 11.75"        | 1" x36"         |
| 30′            | 4.0  | 5"                   | 7                                       | 11.75"        | 1" x36"         |
| 30′            | 8.4  | 6"                   | 7                                       | 11.75"        | 1" x36"         |
| 35′            | 1.8  | 5″                   | 7                                       | 11.75"        | 1" x36"         |
| 35′            | 3.8  | 6"                   | 7                                       | 11.75"        | 1" ×36"         |



Page 65/65