

# High Bay Double Power



## **Description**

The Litelume High Bay Double Power (LL-HBDP) is designed for high ceiling industrial applications up to 80 feet that require maximum delivered footcandles with low maintenance and long life. The fixture is available in wide and narrow beam optics with a choice of lenses designed to replace HID lighting systems up to 1500w MH. Typical applications are high ceiling industrial, manufacturing, military and large aircraft hangar facilities. Suitable for 40 to 80 foot mounting heights based on light level and uniformity requirements.

### **Fixture Information**

Size: 550W

Housing: Die cast Aluminum

Finish: White Powdercoat Finish Over a

Chromate Conversion Coating

Mounting: Mount with Included 4' Chains.

Lens: Standard: Open

Optional:Tempered Clear Flat Glass

Lens

UV-Stabilized Polycarbonate Drop

Lens

Acrylic Drop Lens

Acrylic Conical Lens

CRI: 80

Temperature: -40°C to +50°C

Voltage: Standard: 120-277V

Power Factor: >.90

Sensor: Standard: No Sensor

Custom: Microwave Sensor

Surge Protector: 6 kVA

Warranty: 10-Year Limited Warranty

### **Performance Data**

#### **Lumen Output:**

59,342 to 67,081 lm

### Lumens Per Watt (typical):

100 to 113 lm/W

CCT:

4000K 5000K

Distribution:

Wide Narrow

Lifespan:

299,000 hrs @ 25°C

#### **Ratings & Certificates**

CSA: Listed for Damp Locations, ANSI/UL 1598, 8750 (Lens Gasket Use Required); IP65 Sealed LED Compartment. 10 year Warranty. BAA Compliant

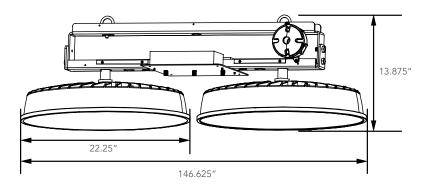




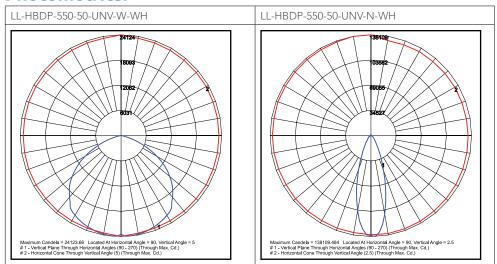


## **Dimension**

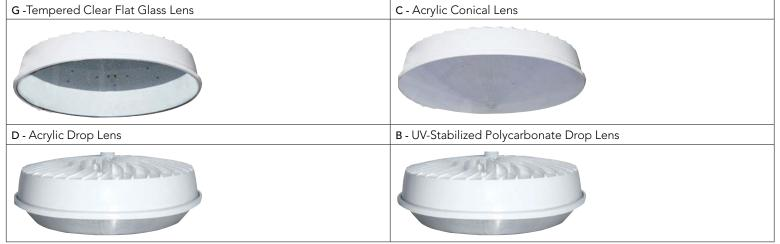
Item	Diameter	Height	Length
550W	22.25"	13.875"	46.625"



## **Photometrics:**



## **Lens Options:**





Project Name	
Catalog #	
Job Type	
Prepared By	
Notes	

## **Fixture Ordering Information**

Part #	Wattage	Lumens	Kelvin	Voltage	Distribution	Color
LL-HBDP-550-50-UNV-W-WH	550	64885	5000	120-277	Wide	White
LL-HBDP-550-40-UNV-W-WH	550	59342	4000	120-277	Wide	White
LL-HBDP-550-50-UNV-N-WH	550	67081	5000	120-277	Narrow	White
LL-HBDP-550-40-UNV-N-WH	550	65120	4000	120-277	Narrow	White

## Lens Ordering Information \*Must Select Lens\*

Part #	Description
G	Clear Flat Glass Lens
С	Acrylic Conical Lens
D	Acrylic Drop Lens
В	UV-Stabilized Polycarbonate Drop Lens

# **Options Ordering Information**

Part #	Description
SF	Single Fuse (120-277V Only)
DF	Double Fuse (120-277V Only)
SP	Surge Protection
M3	Microwave Sensor for Mounting Heights of 20 Feet or Above (120-277V Only)
CP6120W	6' White Cord, 3 Wire, L5-15P Twist-Lock Plug
CP6277W	6' White Cord, 3 Wire, L7-15P Twist-Lock Plug
C6600B	6' Black Cord, STW, 600VAC, 3 Wire, Leads
C6600W	6' White Cord, STW, 600VAC, 3 Wire, Leads
C4600B	4' Black Cord, SEOOW, 600VAC, 3 Wire, Leads
SUB "UNV" WITH "480"	480 Volt

<sup>\*</sup> Please contact LITELUME for all Custom Option Requests