

Floodlight 45W/60W













Description

The LITELUMETM Floodlight (LL-FL) medium size is a high performance LED solution designed with versatility and a slim, low profile design. The rugged, die-cast aluminum housing with UV resistant powdercoat finish minimizes wind load requirements and features an integral, watertight LED driver compartment along with high performance aluminum heat sinks.

Applications: Parking lots, Auto dealerships, Billboard, Façade, Wall Washing, Landscape, and general outdoor lighting.

Fixture Information

Size: 24W/36W/45W/48W/60W

Housing: Die-cast Aluminum Housing
Finish: Protective powdercoat

Color: Standard: Bronze Custom Options:

Black (BK)
White (WH)
Grey (GY)

Mounting: Knuckle Mount

Yoke Mount

Lens: High Performance Acrylic NEMA

7H*6V optics

Surge Protector: Optional: 10 kVA

Power Factor: .90 CRI: 80

Temperature: -40°F - 113°F

Voltage: Standard: 120-277V Sensor: Standard: No sensor

Custom: Button Photocell (120-277V)

Warranty: 10-Year Limited Warranty

Performance Data

Lumen Output:

5,650 to 7,250 lm

Lumens Per Watt (typical):

130 to 133 lm/W

CCT:

3000K 4000K 5000K

Beam Angle:

7H*6V

Lifespan:

Up to 100,000 running hours

Ratings & Certificates

UL Listed For Wet Location IP65 rated DLC Premium Listed TAA Compliant/BAA Optional



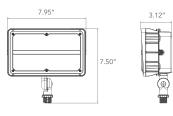




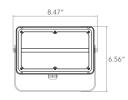
Dimension

Item	Width	Length	Height	Weight
Floodlight (45W) w/ Knuckle Mount	3.12"	7.95"	7.50"	2.932 lb
Floodlight (45W) w/ Yoke Mount	3.12"	8.47"	6.56"	3.527 lb
Floodlight (60W) w/ Knuckle Mount	3.12"	7.95"	7.50"	3.152 lb
Floodlight (60W) w/ Yoke Mount	3.12"	8.47"	6.56"	3.748 lb

Knuckle Mount



Yoke Mount





Mounting Options

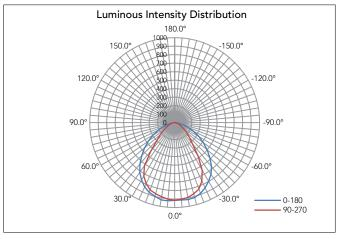


Knuckle Mount- Die-cast aluminum knuckle provides flexibility in mounting from a variety of areas.

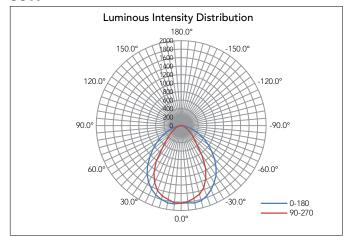
Yoke Mount- Die-cast aluminum yoke is easily adapted to many surfaces and allows easy fixture aiming angles.

Photometrics





60W





Project Name	
Catalog #	
Job Type	
Prepared By	
Notes	

Fixture Ordering Information

Part #	Wattage	Lumens	Kelvin	Voltage	Beam Angle
LL-FL-45-50-UNV-N76-BZ-KM	45	5650	5000	120-277	7H*6V
LL-FL-45-40-UNV-N76-BZ-KM	45	5650	4000	120-277	7H*6V
LL-FL-45-30-UNV-N76-BZ-KM	45	5500	3000	120-277	7H*6V
LL-FL-45-50-UNV-N76-BZ-YK	45	5650	5000	120-277	7H*6V
LL-FL-45-40-UNV-N76-BZ-YK	45	5650	4000	120-277	7H*6V
LL-FL-45-30-UNV-N76-BZ-YK	45	5500	3000	120-277	7H*6V
LL-FL-60-50-UNV-N76-BZ-KM	60	7450	5000	120-277	7H*6V
LL-FL-60-40-UNV-N76-BZ-KM	60	7450	4000	120-277	7H*6V
LL-FL-60-30-UNV-N76-BZ-KM	60	7250	3000	120-277	7H*6V
LL-FL-60-50-UNV-N76-BZ-YK	60	7450	5000	120-277	7H*6V
LL-FL-60-40-UNV-N76-BZ-YK	60	7450	4000	120-277	7H*6V
LL-FL-60-30-UNV-N76-BZ-YK	60	7250	3000	120-277	7H*6V
LL-FL-[24][36][48][60]-3CCT-UNV-N76-BZ-KM-PC	24/36/48/60	3720/5400/7000/8400	3 CCT	120-277V	7H*6V
LL-FL-[24][36][48][60]-3CCT-UNV-N76-BZ-YK-PC	24/36/48/60	3720/5400/7000/8400	3 CCT	120-277V	7H*6V

^{*} Please contact LITELUME for all Custom Option Requests

Accessories Ordering Information

Part #	Wattage
PC	Button Photocell, 120-277V
SUB "UNV" WITH "480"	480 Volt

* Please contact LITELUME for all Custom Option Requests

Buy American Act Compliant Ordering Information

Part #	Description
BAA-FL45/60	Buy American Act Compliant for Floodlight 45W/60W

^{*} Please contact LITELUME for all Custom Option Requests