

High Bay Round High Power











Description

The LITELUME™ LED High Bay Round High Power (HBRHP) is a low profile high bay luminaire constructed with a IP65 rated one piece die cast housing suitable for both indoor and outdoor applications. Featuring a proprietary optical system, Inventronics driver & premium LED's boasting up to 190 LPW making this fixture ideal for high illumination high bay applications.

Fixture Information

Size: 140W/164W/210W/246W/280W/

328W/350W/410W

Sealed Die-casting Housing: Finish: Protective powdercoat

Color: Standard: Bronze

Custom Options: Black (BK) White

(WH)

Standard: Hook Mount or 3/4" Mounting:

pendant mount

Standard: Polycarbonate Clear Lens Lens:

Standard 120-277V:10 kVA Surge Protector:

Standard 480V:20 kVA

40°C (-40°F) to 55°C (131°F) when Operating temperature

Wattage is above 300W (Max. 65°C

(149°F) for 300W and below).

.0-10V standard for a dimming Dimming:

range of 100% to 10%

Power factor: .95 CRI:

Voltage: Standard: 120-277V / 277-480V

Standard: No sensor Sensor:

Optional: Plug and Play Sensor

Warranty: 10-Year Limited Warranty

Performance Data

Lumen Output:

26,600 to 72,000 lm

Lumens Per Watt (typical):

176 to 190 lm/W

CCT:

5000K

Distribution

120°

Lifespan:

Features Inventronics driver & premium LED's with up to 100,000 running hours

Ratings & Certificates

UL Listed For Wet Location IP 65 Rated TAA Compliant/ BAA Optional

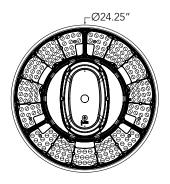


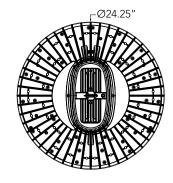


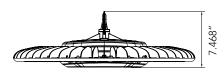


Dimension

Item	Diameter	Height	Weight
350W	24.25"	7.468"	17.324 lbs
410W	24.25"	7.468"	19.473 lbs



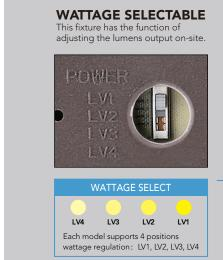




Performance Data

Sattings CDI			Tamanawatuwa		
Settings	CRI	System Watts	Lumens	LPW	Temperature
100%	70	350W	62000 lm	177 lm/W	55°C
80%	70	280W	51000 lm	182 lm/W	65°C
60%	70	210W	39000 lm	186 lm/W	65°C
40%	70	140W	26600 lm	190 lm/W	65°C

C. Him was			T		
Settings	CRI	System Watts	Lumens	LPW	Temperature
100%	70	410W	72000 lm	176 lm/W	55°C
80%	70	328W	59000 lm	180 lm/W	55°C
60%	70	246W	45500 lm	185 lm/W	65°C
40%	70	164W	31000 lm	189 lm/W	65°C







Project Name	
Catalog #	
Job Type	
Prepared By	
Notes	

Fixture Ordering Information

Part #	Wattage	Lumens	Kelvin	Voltage	Type Distribution
LL-HBRHP-[140][210][280][350]-50-UNV-BZ	350	62000	5000	120-277	120
LL-HBRHP-[140][210][280][350]-50-480-BZ	350	62000	5000	480	120
LL-HBRHP-[164][246][328][410]-50-UNV-BZ	410	72000	5000	120-277	120
LL-HBRHP-[164][246][328][410]-50-480-BZ	410	72000	5000	480	120

Accessories Ordering Information

Part #	Wattage
ANT-5-4T	Sharkward 12-24V DC 0-10V Plug And Play Microwave Sensor
ANT-6-4T	Sharkward 12-24V DC 0-10V Plug And Play PIR Sensor
ANT-6-4T-BLE-SR	Sharkward Silvair 12-24V DC 0-10V Plug And Play Bluetooth PIR Sensor
ANT-6-4T-BLE-GE	Homewell Gebc 12-24V DC 0-10V Plug And Play Bluetooth PIR Sensor
RC-100	Remote Control 100
AC-EFS106-AUX-W.B1-WH- BL1-2-B	Autani Compatible - Keilton EFS106-AUX-W.B1 Plug And Play Bluetooth Daylight Harvesting And PIR Motion Sensor & WHBL1-2-B Lens LLLC
AC-WPPA102-AUX-W.B1	Autani Compatible - Keilton Plug And Play Bluetooth Long Range Controller Node LLLC

* Please contact LITELUME for all Custom Option Requests

Buy American Act Compliant Ordering Information

Part #	Description
BAA-HBRHP	Buy American Act Compliant for High Bay Round High Power

^{*} Please contact LITELUME for all Custom Option Requests