

Bollard Advantage

10 YEAF



Description

The LITELUME[™] Bollard Advantage (LL-BOLA) is a subtle luminaire with a high efficacy soft lens allowing zero uplight. 360 degree illumination with a Robust Ground Cage. Featuring 4 level lumen output and 3 color adjustable CCT, allowing for customized energy savings and comfortability.

Applications include Security, Pathway, Perimeter, Pedestrian and Walkway lighting.

Performance Data

Lumen Output:

1400 to 3100 lm

Lumens Per Watt (typical):

129 to 150 lm/W

CCT:

3000K/4000K /5000K Selectable

Distribution:

T5 120D

Lifespan: Up to 100,000 hours

Ratings & Certificates

cULus Listed for Wet Location IP65 TAA Compliant



Fixture Information

Size: Housing:

Finish:

Color:

Power Factor: CRI THD: Operating Temperature: Voltage: Dimming: Warranty:

Die-cast Aluminum Housing Polyester powder coat Standard: Bronze (BZ) Optional: Black(BK) White (WH) and Gray (GY)

10W/14W/19W/24W

>.90 >80 <20% -40°F to +113°F Standard: 120-277V

Standard: 0-10V 10-Year Limited Warranty

LITELUME' ©Lite Lume Corporation 2018

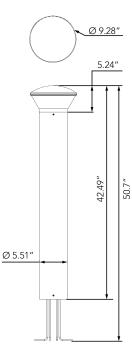
www.litelume.com info@litelume.con 833.LED.LUME

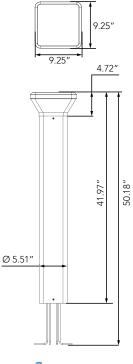
Page 1/4

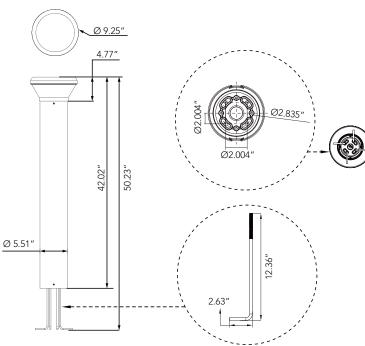
LITELUME™ seeks to deliver the most advanced and efficient LED technology. Due to technology progression, specifications may change. We reserve the right to u specifications without notice. Contact LITELUME™ for the most up-to-date data t to unda Rev Date: 01/13/2025

Dimensions

Item	Width	Height
LL-BOLA-D	9.28″	42.49″
LL-BOLA-S	9.25″	41.97"
LL-BOLA-R	9.25″	42.02"







Dome

Square

Round

Accessories (Optional)

BOLA-EM8	BOLA-EMC8	BOLA-BC-BZ

Accessories (Required)



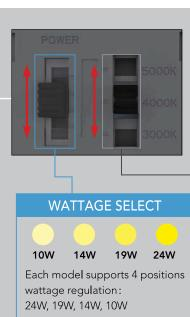
LITELUME[®] ©Lite Lume Corporation 2018

www.litelume.com info@litelume.com 833.LED.LUME

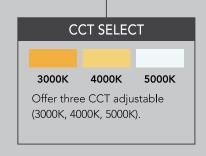
Page 2/4 Rev Date: 01/13/2025

Features





CCT AND WATTAGE SELECTABLE This fixture has the function of adjusting the lumens output and color temperature on-site.



Annular diffuser

Glow soft light around.

Emergency Battery

Emergency battery pack would provide the necessary brightness in emergency situatioins.

Base (optional)

Round cast aluminum base decorates the bottom beautifully.

Reflective cup

Gather light and make the coverage of the light larger.

Lamp bollard

Round appearance for good decorative effect and harmony with various garden scenes.

LITELUME ©Lite Lume Corporation 2018

www.litelume.com info@litelume.com 833.LED.LUME Page 3/4



Project Name	
Catalog #	
Job Type	
Prepared By	
Notes	

Fixture Ordering Information

Part #	Wattage	Lumens	ССТ	Voltage	Distribution
LL-BOLA-R-FR-[10][14][19][24]-3CCT-BZ	10W/14W/19W/24W	1450/1950/2550/3100	3 CCT	120-277	T5 120D
LL-BOLA-D-FR-[10][14][19][24]-3CCT-BZ	10W/14W/19W/24W	1450/1950/2550/3100	3 CCT	120-277	T5 120D
LL-BOLA-S-FR-[10][14][19][24]-3CCT-BZ	10W/14W/19W/24W	1450/1950/2550/3100	3 CCT	120-277	T5 120D

Accessories Ordering Information

Part #	Description
BOLA-BC-BZ	Base Cover BOLA Bronze
BOLA-MTGKIT	Anchor Bolt For BOLA
BOLA-EM8	Emergency Battery Back Up, 8W, 90 minutes BOLA
BOLA-EMC8	Cold Weather Emergency Battery Back Up 8W, 90 Minutes, BOLA

Buy American Act Compliant Ordering Information

Part #	Description
BAA-BOLA	Buy American Act Compliant For Bollard Advantage

* Please contact LITELUME for all Custom Option Requests

Page 4/4